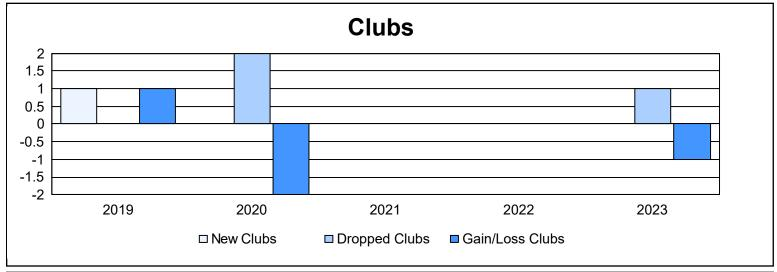
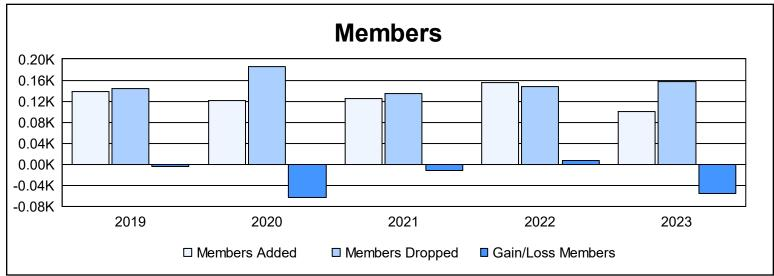
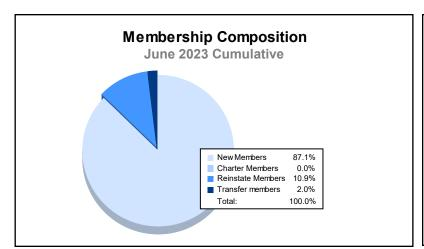
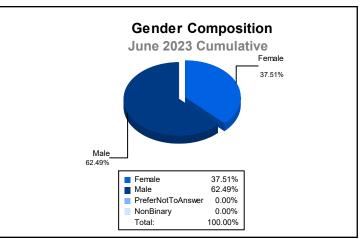
District 29 I As of June 2023 Cumulative

Year	New Clubs	Dropped Clubs	Gain/ Loss Clubs	New Members	Charter Members	Reinstate Members	Transfer Members	Total Member Added	Total Members Dropped	Gain/ Loss Members
2018-2019	1	0	1	105	23	5	6	139	143	-4
2019-2020	0	2	-2	107	3	5	6	121	185	-64
2020-2021	0	0	0	113	1	5	5	124	135	-11
2021-2022	0	0	0	149	2	2	3	156	148	8
2022-2023	0	1	-1	88	0	11	2	101	157	-56
Average	0	1	0	112	6	6	4	128	154	-25









MBR0065 Page 2 of 2 2/9/2024 1:26:58PM